AVR222: 8-point Moving Average Filter

Features

- 31-word Subroutine Filters Data Arrays up to 256 Bytes
- Runable Demo Program

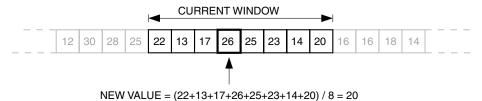
Introduction

The moving average filter is a simple Low Pass FIR (Finite Impulse Response) filter commonly used for smoothening an array of sampled data. This application implements an 8-point filter to simplify the average calculation. The application note gives an excellent demonstration of how the powerful addressing modes in the AVR architecture can be utilized.

Theory

The moving average filter can be imagined as a window of a certain size (in this case eight) moving along the array, one element at a time. The middle element of the window (in this case element #4) is replaced with the average of all elements in the window. See Figure 1. However, it is important to remember the value of new elements and not make the replacement until the window has passed. This must be done since all averages shall be based on the original data in the array.

Figure 1. The 8-point Averaging Window

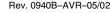


When the ends of the array is filtered and parts of the window is outside the array, the averaging must be done on less elements than when the entire window is inside the array. This implementation leaves the ends of the array unfiltered to save code. For an 8-point filter, this means that when n elements are filtered, elements 1, 2, 3, and n-3, n-2, n-1, n remain unchanged when filtering is complete. For many applications, this is no problem.



8-bit **AVR**® Microcontroller

Application Note







Implementation

The application defines an 8-byte ring buffer (R0 - R7) which always holds the data in the current averaging window. The filter routine calculates the sum of the window and computes the average, which is stored back in the array. The AVR's three pointers are assigned the following functions:

- Z points to the array element to be replaced.
- Y points inside the ring buffer when the sum of the buffer contents is calculated in a program loop.
- X is the ring pointer which holds the position of new values to the buffer.

Usage

To filter an array in SRAM, use the following procedure:

- 1. Load ZH with the high address of the first element in the array.
- 2. Load ZL with the low address of the first element in the array.
- 3. Load the register variable "t_size" with the number of elements in the table.
- 4. Call "mav8".

Algorithm Description

The following procedure describes how the sorter is implemented on the AVR:

Initialization

1. Clear the X and Y pointers (point to R0).

Fill Ring Buffer Initially:

- 1. Get the SRAM contents at Z and increment Z.
- 2. Store in register at Y and increment Y.
- 3. If Y not eight, goto Step 2.

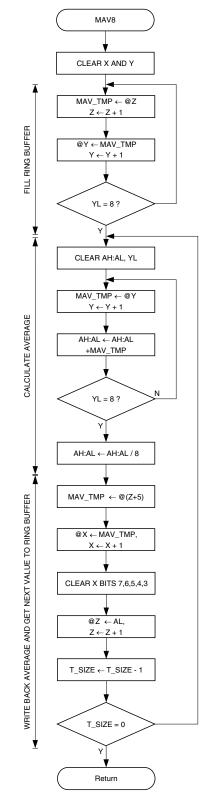
Find Average

- 1. Clear the 16-bit register variable "AH:AL" (Average Value).
- 2. Clear YL (point to R0).
- 3. Get the register contents at Y.
- 4. Add to "AH:AL".
- 5. If Y not eight, goto Step 8.
- 6. Divide "AH:AL" by 8.

Write Back Average and Get Next Value to Buffer

- 1. Get SRAM contents at Z+5 (Next value to buffer).
- 2. Store to register at X and increment X.
- 3. Clear the highest five bits of XL to make it point to the start of the buffer if the end is passed.
- 4. Store AL at Z and increment Z.
- 5. Decrement "t_size".
- 6. If "t_size" is not zero (end of array is reached) goto Step 5.

Figure 2. "mav8" Flow Chart







Performance

Table 1. "mav8" Register Usage

Register	Input	Internal	Output
R0-R7		Ring Buffer	
R8		"mav_tmp" - Temporary Storage	
R9		"AL" – Average Low Byte	
R10		"AH" – Average High Byte	
R16	"t_size" - Number of Elements	"t_size" - Loop Counter	
R26		XL	
R27		XH	
R28		YL	
R29		YH	
R30	Z – Address of First Element	ZL	
R31	Z – Address of First Element	ZH	

Table 2. "mav8" Performance Figures(1)

Parameter	Value		
Code Size (Words)	30 + return		
Execution Time (Cycles)	59 + 75 x (SIZE - 7) + return		
Register Usage	Low Registers High Registers Pointers	:11 :1 :X, Y, Z	
Interrupts Usage	None		
Peripherals Usage	None		

Note: 1. SIZE = Number of bytes to filter

Test/Example Program

"avr222.asm" contains a test program which copies 60 bytes of random data from the Program memory to SRAM and calls "mav8" to filter the data. The test program is well suited for running under the AVR Studio $^{\rm B}$.



Atmel Headquarters

Corporate Headquarters 2325 Orchard Parkway San Jose, CA 95131 TEL 1(408) 441-0311 FAX 1(408) 487-2600

Europe

Atmel Sarl Route des Arsenaux 41 Case Postale 80 CH-1705 Fribourg Switzerland TEL (41) 26-426-5555 FAX (41) 26-426-5500

Asia

Room 1219 Chinachem Golden Plaza 77 Mody Road Tsimhatsui East Kowloon Hong Kong TEL (852) 2721-9778 FAX (852) 2722-1369

Japan

9F, Tonetsu Shinkawa Bldg. 1-24-8 Shinkawa Chuo-ku, Tokyo 104-0033 Japan TEL (81) 3-3523-3551 FAX (81) 3-3523-7581

Atmel Operations

Memory

2325 Orchard Parkway San Jose, CA 95131 TEL 1(408) 441-0311 FAX 1(408) 436-4314

Microcontrollers

2325 Orchard Parkway San Jose, CA 95131 TEL 1(408) 441-0311 FAX 1(408) 436-4314

La Chantrerie BP 70602 44306 Nantes Cedex 3, France TEL (33) 2-40-18-18-18 FAX (33) 2-40-18-19-60

ASIC/ASSP/Smart Cards

Zone Industrielle 13106 Rousset Cedex, France TEL (33) 4-42-53-60-00 FAX (33) 4-42-53-60-01

1150 East Cheyenne Mtn. Blvd. Colorado Springs, CO 80906 TEL 1(719) 576-3300 FAX 1(719) 540-1759

Scottish Enterprise Technology Park Maxwell Building East Kilbride G75 0QR, Scotland TEL (44) 1355-803-000 FAX (44) 1355-242-743

RF/Automotive

Theresienstrasse 2 Postfach 3535 74025 Heilbronn, Germany TEL (49) 71-31-67-0 FAX (49) 71-31-67-2340

1150 East Cheyenne Mtn. Blvd. Colorado Springs, CO 80906 TEL 1(719) 576-3300 FAX 1(719) 540-1759

Biometrics/Imaging/Hi-Rel MPU/ High Speed Converters/RF Datacom Avenue de Rochepleine BP 123 38521 Saint-Egreve Cedex, France TEL (33) 4-76-58-30-00 FAX (33) 4-76-58-34-80

e-mail
literature@atmel.com

Web Site http://www.atmel.com

© Atmel Corporation 2002.

Atmel Corporation makes no warranty for the use of its products, other than those expressly contained in the Company's standard warranty which is detailed in Atmel's Terms and Conditions located on the Company's web site. The Company assumes no responsibility for any errors which may appear in this document, reserves the right to change devices or specifications detailed herein at any time without notice, and does not make any commitment to update the information contained herein. No licenses to patents or other intellectual property of Atmel are granted by the Company in connection with the sale of Atmel products, expressly or by implication. Atmel's products are not authorized for use as critical components in life support devices or systems.

ATMEL®, AVR®, and AVR® Studio are the registered trademarks of Atmel.

Other terms and product names may be the trademarks of others.

